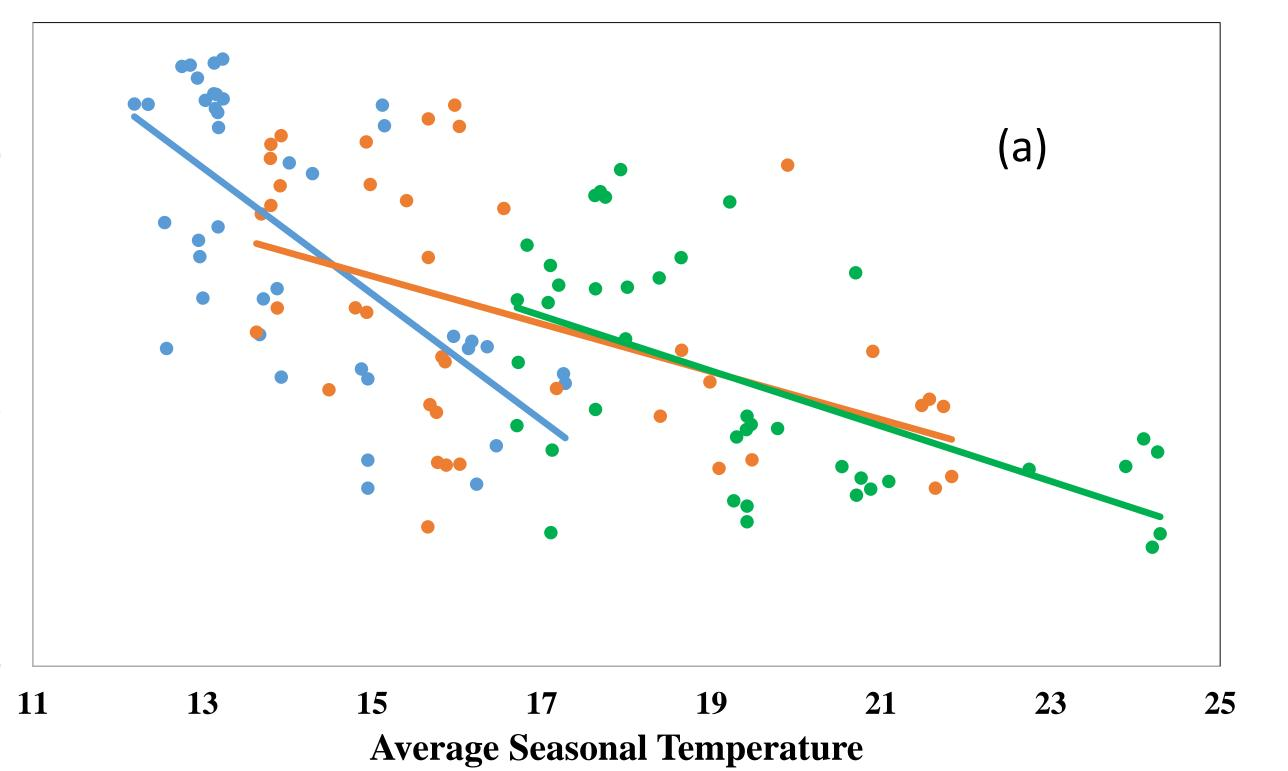


Is Rainfed Wheat productivity vulnerable to climate change? WASHINGTON STATE

Muhammad Aqeel Aslam^{1,3}, Mukhtar Ahmed^{1,3}, Fayyaz-ul-Hassan¹, Riffat Hayat², Claudio O. Stöckle³ ¹Department of Agronomy, PMAS Arid Agriculture University Rawalpindi-46300 Pakistan ²Department of Soil Science and SWC, PMAS Arid Agriculture University Rawalpindi-46300 Pakistan ³Biological system Engineering, Washington State University Pullman, WA 99164-6120

Abstract

Global climate change continues to be a major concern in this century, and temperature is the main signal of the change at both global and regional scales. Wheat yield might be adversely effected by increase in seasonal temperature. The changing climate is already adversely effecting wheat yield in rainfed areas of Pakistan. A field experiment was E carried out at three varying climatic conditions (low rainfall, temperature/high medium and high temperature/low temperature/rainfall rainfall respectively) of Pothwar, Pakistan. For early sowing dates higher wheat yield recorded compared to later sowing dates. Decline in grain yield recorded (3.8 to 1.25 t ha⁻¹) at all locations with increase in seasonal temperature. Harvest index also reduced 0.45 to 0.22) due to increase in (0.39 seasonal 0.4 temperature but this reduction was not very high. **\$ 0.35** Days to maturity reduced (168 to 125) greatly with 0.3 the increase in seasonal temperature.

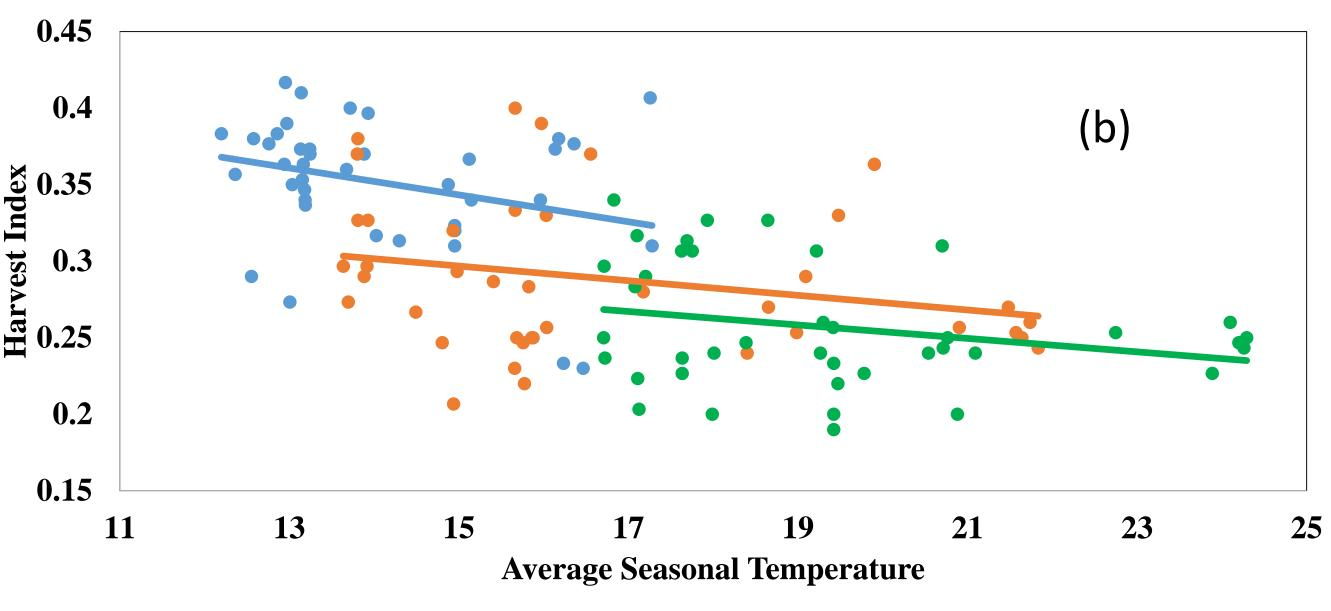


Results

- ✓ Due to variation in seasonal as well as flowering temperatures around flowering grain yield varied significantly under all the varying climatic locations (Fig. 1).
- Higher grain yield recorded at Islamabad compared to all

Introduction

Global climate change continues to be a major concern in this century, with negative impacts in hot and dry areas (e.g. Parry et al., 2004. Wheat yield might be adversely effected by increase in seasonal temperature. A warmer climate will accelerate the crop phenology affecting crop yield (e.g. Ahmed, et • Islamabad • Koont Farm • Talagang —Linear (Islamabad) —Linear (Koont Farm) —Linear (Talagang)



Islamabad • Koont Farm • Talagang —Linear (Islamabad) —Linear (Koont Farm) —Linear (Talagang)

Fig. 2. Wheat dry grain yield and Harvest Index at Islamabad, Koont and Talagang under four sowing dates during both years under increasing temperature

other locations but with the in increment seasonal temperature yield was also reduced (Fig. 2). Koont and Talagang captured lower and decreasing grain yield due higher seasonal to temperature. The harvest did changed index not all largely the among locations under varying seasonal climate.

- Harvest index decreased at all locations as seasonal and around flowering temperature increased (Fig 2 and 3).
- ✓ Harvest index were higher at Islamabad, intermediate at



Methodology

An experiment with different sowing dates was conducted aimed at producing different seasonal temperature scenarios including three varying climatic conditions (low, medium and high temperature respectively) of Pothwar, Pakistan. The objective of the experiment was to examine how different wheat genotypes respond to varying climatic locations across Pakistan. The field experiment was laid out using RCBD four way factorial design. The treatments were four sowing times (21 Oct, 11 Nov, 1st Dec and 21 Dec) different temperature creating seasonal conditions, three climatic locations (Islamabad, Koont and Talagang), five wheat genotypes (NARC-2009, AUR-809, Pak-13, Chakwal-50 and Dhurabi) and the experiment was repeated for two years (2013-14 and 2014-15).

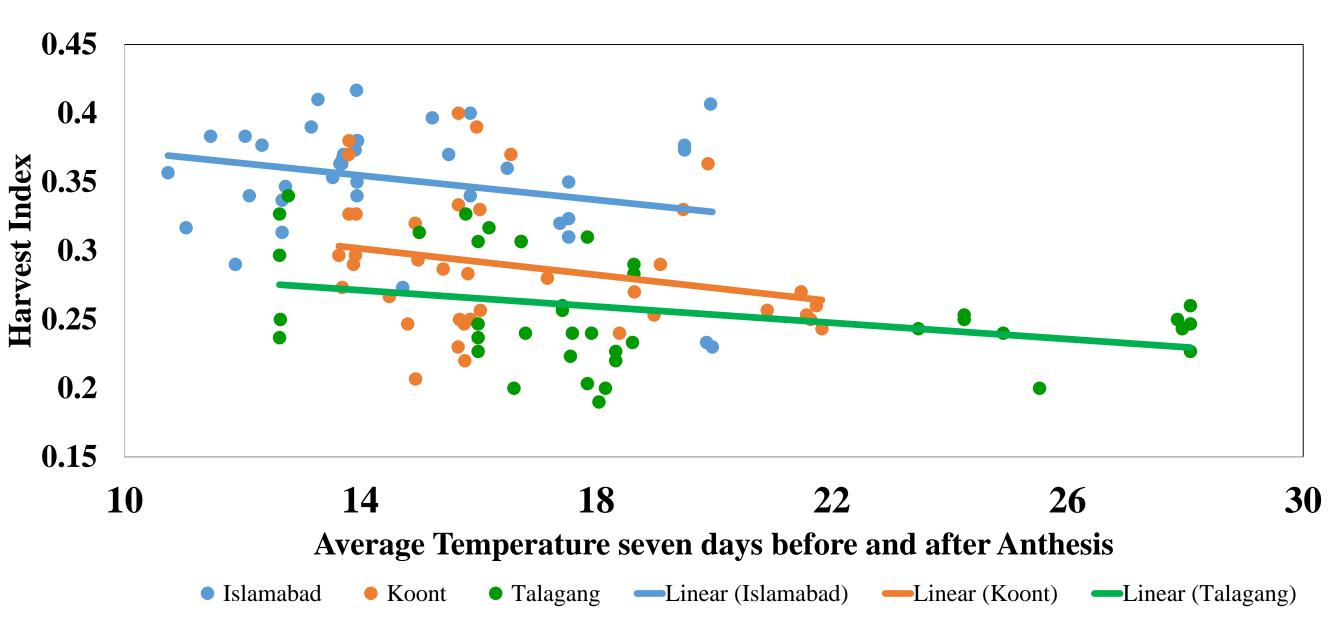
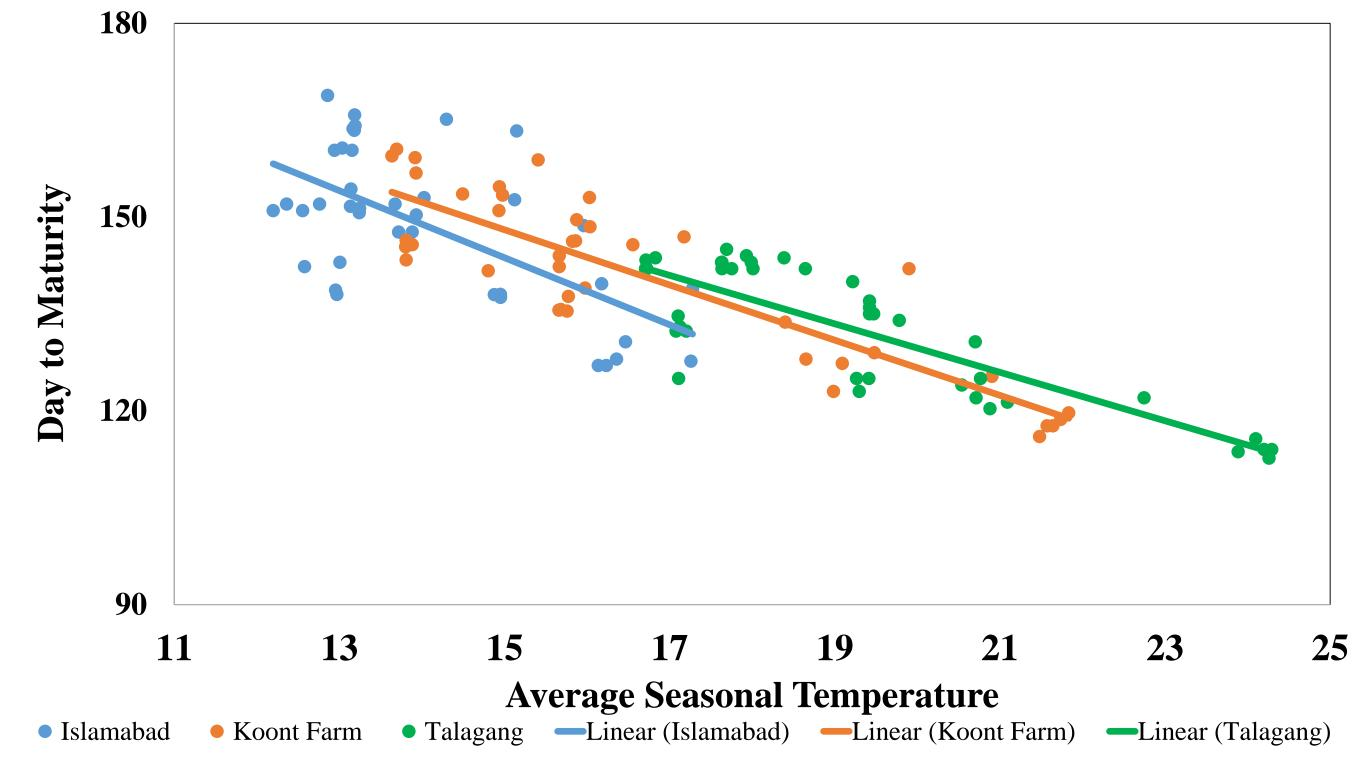


Fig. 3. Trend line for wheat harvest index under increasing average anthesis onset temperature for four sowing dates under three varying climatic locations during two years



✓ Koont and lower at Talagang.
✓ With the increase in temperature the number of days to maturity were reduced at all locations resulting in lower grain yield (Fig 4).

Conclusion

Wheat growth and development highly İS vulnerable to temperature. A shift from optimum sowing to later sowing can time significantly wheat reduce yield due increased to temperature. seasonal Therefore, the ability of crop models to properly account for changes in phenology in response to temperature is vital for prediction of yield response to global warming.

4						
Grain Yield (t/ha) 5 0	Islamabad					
	Islamabad	Koont	Talagang	Islamabad	Koont	Talagang
	Year1 (2013-14)			Year2 (2014-15)		
⊠SD1 ⅢSD2 ■SD3 ℕSD4						

Fig. 1. Wheat grain yield for four sowing dates under three varying climatic locations during two years

Fig. 4. Days to maturity at Islamabad, Koont and Talagang under four sowing dates during both years under increasing temperature

Acknowledgements

The authors are highly thankful to Higher Education commission Pakistan (HEC) for financial support to carry out this study.

References

Ahmed, M. F. U. Hassan, M. Aslam and M.A. Aslam. 2012. Physiological Attributes Based Resilience of Wheat to Climate Change. Inter. J. Agri. Bio. 14:(3), 407-412.

Parrya, M. L., C. Rosenzweig, A. Iglesias, M. Livermore and Fischer, G. 2004. Effects of climate change on global food production under SRES emissions and socio-economic scenarios. Global Environmental Change 14, 53–67